

2-Way Terminal Unit Zone Valves

Specification and Installation Instructions

Series

TAAxxxxEB1: 2-way, 1/2", threaded unions, NPT **TABxxxxEB1:** 2-way, 3/4", threaded unions, NPT TACxxxxEB1: 2-way, 1", threaded unions, NPT

Features

- 2-way valves available in 1/2", 3/4", and 1"
- Small dimensions allow for easier installation
- Low Zinc anti-dezincification bronze
- Field replaceable and interchangeable internal cartridges with a wide selection of Cv (Kv) values
- 1.5 million cycles (3 million repositions)
- Packings with burnished mirror finish stainless steel stems
- Micro machined accurate parabolic, characterized plugs
- Available with NPT threads
- Made in Canada



Angled: Female Threaded Port In & **Union Connection Port Out**



EB: Balanced

Models

Cv	Kv	1/ ₂ " NPT	3/ ₄ " NPT	1" NPT
0.5	0.43	TAA0005EB1	-	-
1.0	0.86	TAA0010EB1	TAB0010EB1	-
1.5	1.30	TAA0015EB1	TAB0015EB1	-
2.0	1.72	TAA0020EB1	TAB0020EB1	-
2.5*	2.15*	TAA0025EB1	TAB0025EB1	-
3.0	2.58	TAA0030EB1	TAB0030EB1	-
3.5*	3.00*	TAA0035EB1	TAB0035EB1	-
4.5*	3.87*	-	TAB0045EB1	-
6.0	5.16	-	-	TAC0060EB1
6.4*	5.50*	-	-	TAC0064EB1
8.0	6.90	-	-	TAC0080EB1
9.0*	7.75*	-	-	TAC0090EB1



Note: Cv/Kv values indicated with a * are linear flow. All other cartridges are Equal % flow.

Technical Data

SI	pecification	All Models		
Actuator Compatibility		All Neptronic® VM and VT series actuators		
Connection		Angled: Female Threaded Port In & Union Connection Port Out		
Thread Type		NPT		
Maximum test pr	essure	1200 PSI [8275 kPa]		
Maximum Close-off pressure		100 PSI [690 kPa]		
Differential pressure		50 PSI [345 kPa] can be exceeded, but with possible water noise		
Nominal Stroke		5/32" (4mm)		
Stem position		Up = valve open (default position); Down = valve closed		
Rangeability		100:1		
Media		Hot water (rated @ 250 F [120 C]) - Chilled water - Water with antifreeze agent (glycol) max. 50%		
Pressure class		ANSI Class 250 (PN25)		
Material	Body	Low zinc bronze, alloy C84400 Contains less than 10% Zinc, which prevents dezincification. Dezincification can cause pores to form in the alloy and results in leakage over time.		
	Stem	"Mirror – maker" burnished stainless steel		
	Internal Cartridge	Seat: integral bronze; Disc./plunger: EPDM/brass; Spring: stainless steel; Packing: double EPDM		
Country of fabrication		Made in Canada		

Page | 1 2way-angled-TA(ABC)_EB(1)_131204.docx



2-Way Terminal Unit Zone Valves

Specification and Installation Instructions

Dimensions & Weight



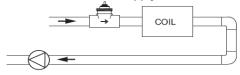
Size & Weight	½" [DN15]	³ ⁄ ₄ " [DN20]	1" [DN25]
А	2.25" (58.00mm)	2.68" (67.00mm)	3.15" (80.00mm)
В	1.13" (28.00mm)	1.13" (28.00mm)	1.50" (38.00mm)
С	1.13" (28.00mm)	0.75" (19.00mm)	2.37" (60.00mm)
D	1.25 (32.00mm)	1.138 (36.00mm)	1.65" (42.00mm)
Weight	7.8oz (220g)	8.1oz (230g)	32.5oz (921g)

Mechanical Installation

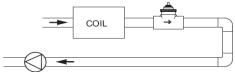
Valve Body

Install the valve body on the supply side or return side of the coil according to the direction indicated on the valve's body cavity. The terminal unit bodies are normally set to OPEN. The open and close status is dependent on the position of the stem.

Valve installed on the supply side of the coil



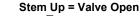
Valve installed on the return side of the coil

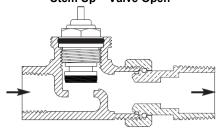


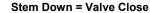
Stem Position

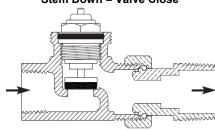
The position of the stem indicates the status of the valve. If the stem is up, it indicates that the valve is open. If the stem is down, it indicates that the valve is closed.

If the terminal unit body is used with direct acting actuators, the valve functions as a normally open valve assembly. If the terminal unit body is used with reverse acting actuators, the valve functions as a normally closed valve assembly.











Note: Since the valves are normally open by default, ensure that the Neptronic VM and VT actuator's DIP switches are set to Normally Open.

Orientation



maximum 85°



Caution: Risk of leakage. Do not install valve at an angle of more than 85° from a horizontal position.



Caution: Risk of damage to the valve. Install a strainer upstream from the valve to prevent damage.

EB Type Cartridge



All valve body assemblies are service and maintenance free. They possess interchangeable internals such as replaceable cartridges for specific applications with variations of parabolic or linear characterized globe plungers. The Cv (Kv) values can be changed by changing just the cartridge. It does not require removing the valve from the line. The capability of close-off pressure increases with an increase in the actual differential pressure across the valve. The higher the ΔP , the higher is the close-off pressure. Theoretically, the close-off pressure is known to increase to the limit of the valve body rating.

www.neptronic.com