

Model FS-751-112

AIR PRESSURE SENSING SWITCH WITH FIXED SET POINT

APPLICATION

Model FS-751-112 is an air flow proving switch designed for duct heater, oven, and other HVAC or Energy Management applications where an enclosure-protected, nonadjustable switch is required. FS-751-112 is especially suitable for surface-mounting in areas where internal access is limited, and it is advisable to provide protection against accidental contact with the switch terminals. It can be used to sense positive, negative, or differential air pressure. The barbed sample line connections located on each side of the diaphragm accept flexible tubing.

GENERAL DESCRIPTION & OPERATION

The plated housing contains a diaphragm and a nonadustable snap-acting SPDT switch. The SPDT snap action switch operates on pressure rise of 0.05"w.c., + 0.02" w.c.

MOUNTING (FIGURE 1)

Select a mounting location that is free from vibration. The FS-751-112 must be mounted with the diaphragm in any vertical plane in order to maintain the specified operating set point. Do not mount with the sample line connectors pointing upward. Surface mount via the two ½" diameter holes on the zinc-plated strap bracket. The mounting holes are 3-½" apart.



AIR SAMPLING CONNECTION (FIGURE 2)

Model FS-751-112 is designed to accept flexible tubing by means of barbed $\frac{1}{4}$ " connectors.

Locate the sampling probe a minimum of 1.5 duct diameters downstream from the air source. Install the sampling probe as close to the center of the air- stream as possible.

Refer to **Figure 2** to identify the high pressure inlet (**H**) and the low pressure inlet (**L**). Connect the sample lines as follows:

POSITIVE PRESSURE ONLY: Connect the sample line to inlet **H**; inlet L re-mains open to the atmosphere.

NEGATIVE PRESSURE ONLY: Connect the sample line to inlet **L**; inlet **H** re-mains open to the atmosphere.

TWO NEGATIVE SAMPLES: Connect the higher negative sample to inlet **L**. Connect the lower negative sample to inlet **H**.

TWO POSITIVE SAMPLES: Connect the higher positive sample to inlet **H**. Connect the lower positive sample to inlet **L**.

ONE POSITIVE & ONE NEGATIVE SAM-PLE: Connect the positive sample to inlet H. Connect the negative sample to inlet L.

ELECTRICAL CONNECTIONS (FIGURES 2 & 3)

Before pressure is applied to the diaphragm, the switch contacts will be in the normally closed (NC) position. Wire control and alarm functions as shown in Figure 3.



Cleveland Controls
DIVISION OF UNICONTROL INC.
1111 Brookpark Rd
Cleveland OH 44109

Tel: **216-398-0330** Fax: **216-398-8558**

Email:saleshvac@unicontrolinc.com

Web page: http://www.clevelandcontrols.com

Are you
reading a FAX
or a COPY of this
bulletin? DOWNLOAD
the full-color PDF version of this and other
literature at our
website!

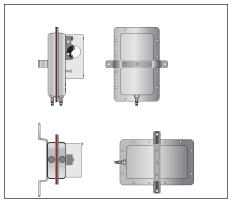


Figure 1: Mount with the diaphragm in any vertical plane.

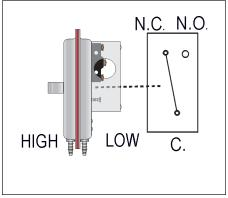


Figure 3: Before pressure is applied to the diaphragm, the switch contacts are in the normally closed (NC) position.

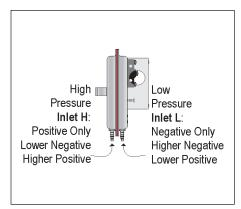


Figure 2: The sample line connections for typical applications.

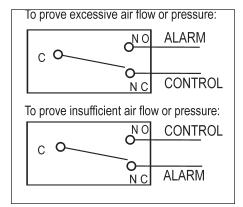
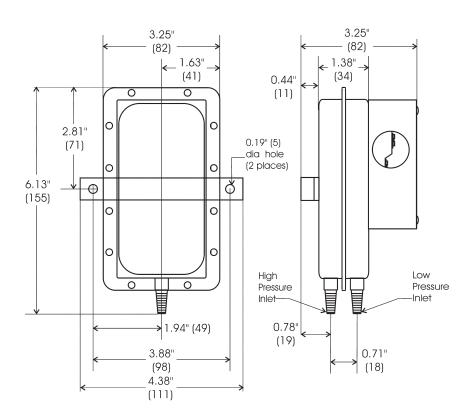


Figure 4: Before pressure is applied to the diaphragm, the switch contacts are in the normally closed (NC) position.



SPECIFICATIONS MODEL FS-751-112 AIR PRESSURE SENSING SWITCH WITH FIXED SET POINT

Mounting Position:

Mount with the diaphragm in any vertical plane to obtain specified operating set point.

Set Point:

Fixed to operate on pressure rise at 0.05±0.02"w.c.(1.27±0.508 mm)

Switching Differential (Approximate):

0.02±0.01"w.c.

(0.508±0.254 mm w.c.)

Measured Media:

Air, or combustion byproducts that will not degrade silicone.

Maximum Pressure:

½ psi (0.03 bar)

Operating Temperature Range:

–40 °Fto 180 °F

(-40.0 °C to 82.2 °C)

Life:

100,000 cycles minimum at ½ psi maximum pressure each cycle and at maximum rated electrical load.

Electrical Rating:

300 VA pilot duty at 115 to 277 VAC; 15 amp noninductive to 277 VAC, 60 Hz.

Contact Arrangement: SPDT

Electrical Connections:

Screw-type terminals with cup washers.

Sample Line Connector:

 $\bar{\mbox{Two}}$ barbed $\mbox{$1\!/ a$}"$ connectors, suitable for slip-on flexible tubing.

Shipping Weight: 1.2 lbs Approvals: UL, CSA.